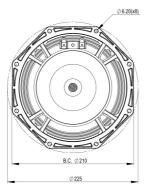
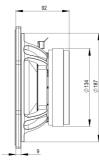


8FMB51 8Ω

LF Drivers - 8.0 Inches







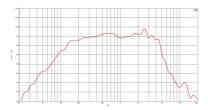
- 500 W continuous program power capacity
- 51 mm (2 in) aluminium voice coil
- 67 4500 Hz response
- 96.5 dB sensitivity
- Ventilated voice coil gap for reduced power compression

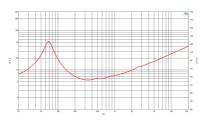



The FMB series mid-bass woofers from B&C Speakers offer acoustic designers a new range of high efficiency, wide bandwidth alternatives that are not currently available in the B&C range. These full-featured transducers incorporate lower cost ferrite motors, inside/outside wound copper clad aluminum wire voice coils, weatherproof impregnated paper cones, and a symmetrical inductance profile. The FMB Series is especially well suited for two-way loudspeaker enclosures.

8FMB51

LF Drivers- 8.0 Inches







SPECIFICATIONS

Nominal Diameter	200 mm (8.0 in)
Nominal Impedance	8 Ω
Minimum Impedance	5.5 Ω
Nominal Power Handling ¹	250 W
Continuous power handling ²	500 W
Sensitivity (1W/1m) ³	96.5 dE
Frequency Range	67 - 4500 Hz
Voice Coil Diameter	51 mm (2.0 in)
Winding Material	Aluminium
Former Material	Glass Fibre
Winding Depth	15.0 mm (0.59 in)
Magnetic Gap Depth	8.0 mm (0.31 in)
Flux Density	1.19 T

DESIGN

Surround Shape	Triple Roll
Cone Shape	Curvilinear
Magnet Material	Ferrite Ring
Spider	Single
Pole Design	T-Pole
Woofer Cone Treatment Waterproo	of Impregnated Cone
Recommended Enclosure	14.0 dm ³ (0.49 ft ³)
Recommended Tuning	80 Hz

PARAMETERS⁴

Resonance Frequency	67 Hz
Re	4.7 Ω
Qes	0.31
Qms	3.07
Qts	0.28
Vas	20.7 dm ³ (0.73 ft ³)
Sd	227.0 cm ² (35.19 in ²)
ηο	1.91 %
Xmax	± 5.5 mm
Xvar	± 5.0 mm
Mms	20.2 g
Bl	11.3 Txm
Le	0.48 mH
EBP	216 Hz

MOUNTING AND SHIPPING INFO

Overall Diameter	225 mm (8.86 in)
Bolt Circle Diameter	210 mm (8.27 in)
Baffle Cutout Diameter	187.0 mm (7.36 in)
Depth	92 mm (3.62 in)
Flange and Gasket Thickness	9 mm (0.35 in)
Air Volume Occupied by Driv	/er
	1.2 dm ³ (0.04 ft ³)
Net Weight	1.2 dm ³ (0.04 ft ³) 4.0 kg (8.82 lb)
Net Weight Shipping Units	, ,
3	4.0 kg (8.82 lb)

- 2 hours test made with continuous pink noise signal within the range Fs-10Fs. Power calculated on rated minumum impedance. Loudspeaker in free air.
 Power on Continuous Program is defined as 3 dB greater than the Nominal rating.
 Applied RMS Voltage is set to 2.83 V for 8 ohms Nominal Impedance.
 Thiele-Small parameters are measured after a high level 20 Hz sine wave preconditioning test.