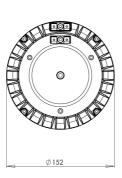


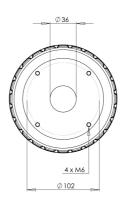
DCX464

Coaxials HF - 1.4 Inches









- Time coherent coaxial ring radiator design
- 1.4" horn throat diameter
- 300 18000 Hz response
- 111.4 dB sensitivity
- 220 W continuous program power capacity
- Neodymium magnet assembly

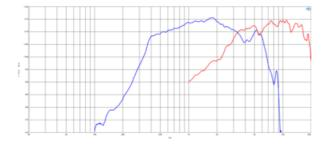


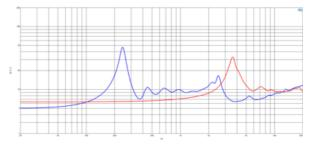
B&C engineers have been working for the last five years on a family of next generation high frequency devices. Compression drivers are the linchpin of a PA system: operating at wavelengths too small to readily couple with other drivers, they alone have to fight distance and atmospheric losses to deliver concert sound pressure levels to ever larger audiences.

Enter the DCX464 coaxial ring radiator, designed from scratch to advance the state of the art. The DCX464's midrange diaphragm covers 300Hz – 5.5kHz with 111.1 dB sensitivity, and its 100mm voice coil handles 220 watts. The 64mm coil high frequency diaphragm covers 3 – 18kHz with 111.4 dB sensitivity and handles 160 watts. A patent pending midrange integrator allows both diaphragms to work in harmony over a wide bandwidth, for greater combined output and crossover flexibility. All this energy arrives at a 1.4" throat, from the most compact package that can be designed today.

Brand new materials and thousands of hours of modelling and testing result in lower distortion at higher SPL than has ever been possible before. Consider the new DCX464 for your next design, and enjoy a new standard in fidelity, with the reliability and consistency you expect from B&C.

Coaxials HF- 1.4 Inches





SPECIFICATIONS MF UNIT1

Throat Diameter	36 mm (1.4 in)
Nominal Impedance	8 Ω
Minimum Impedance	6.4 Ω
Nominal Power Handling ²	110 W
Continuous Power Handling ³	220 W
Sensitivity (1W/1m) ⁴	111.1 dB
Frequency Range	0.3 - 5.5 kHz
Recommended Crossover ⁵	0.3 kHz
Voice Coil Diameter	100 mm (4.0 in)
Winding Material	Aluminium
Inductance	0.14 mH
Diaphragm Material	HT Polymer
Flux Density	1.9 T
Magnet Material	Neodymium

SPECIFICATIONS HF UNIT⁶

Throat Diameter	36 mm (1.4 in)
Nominal Impedance	2 Ω
Minimum Impedance	9.0 Ω
Nominal Power Handling ⁷	80 W
Continuous Power Handling ⁸	160 W
Sensitivity ⁹	111.4 dB
Frequency Range	3.5 - 18.0 kHz
Recommended Crossover ¹⁰	4.0 kHz
Voice Coil Diameter	65 mm (2.5 in)
Winding Material	Aluminium
Inductance	0.1 mH
Diaphragm Material	HT Polymer
Flux Density	2.14 T
Magnet Material	Neodymium

MOUNTING AND SHIPPING INFO

Four M6 holes 90° on 102	mm (4") diameter
Overall Diameter	152 mm (5.98 in)
Depth	78 mm (3.07 in)
Net Weight	3.7 kg (8.16 lb)
Shipping Units	1
Shipping Weight	3.9 kg (8.6 lb)
Shipping Box 170x170x140 mm	ı (6.69x6.69x5.51 in)

Driver mounted on 320 Hz exponential horn.
AES Standard
Power on Continuous Program is defined as 3 dB greater than the Nominal rating.
Applied RMS Voltage is set to 2.83 V for 8 ohms Nominal Impedance.
12 dB/oct. or higher slope high-pass filter.
Driver mounted on 320 Hz exponential horn.
AES Standard
Power on Continuous Program is defined as 3 dB greater than the Nominal rating.
Applied RMS Voltage is set to 2.83 V for 8 ohms Nominal Impedance.
12 dB/oct. or higher slope high-pass filter.