

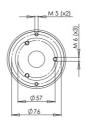
DE14 8Ω

HF Drivers - 1.0 Inches



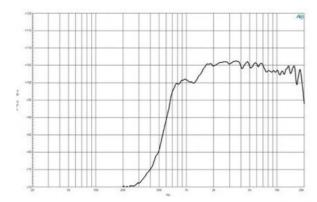


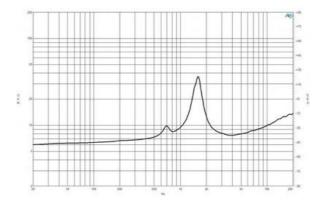




- 60 W continuous program power capacity
- 1" horn throat diameter
- 36 mm (1.4 in) aluminium voice coil
- Polyester diaphragm
- 1500 18000 Hz response
- 105 dB sensitivity

HF Drivers- 1.0 Inches





SPECIFICATIONS¹

Throat Diameter	25 mm (1.0 in)
Nominal Impedance	8 Ω
Minimum Impedance	7.7 Ω
Nominal Power Handling ²	30 W
Continuous Power Handling ³	60 W
Sensitivity ⁴	105.0 dB
Frequency Range	2.0 - 18.0 kHz
Recommended Crossover ⁵	2.2 kHz
Voice Coil Diameter	36 mm (1.4 in)
Winding Material	Aluminium
Inductance	0.14 mH
Diaphragm Material	Mylar
Flux Density	1.45 T
Magnet Material	Ferrite

MOUNTING AND SHIPPING INFO

	Two M5	holes 180° on 76	5 mm (3 in) diameter	
	Three M diamete	6 holes 120° on ! r	57 mm (2.2 in)	
	Overall [Diameter	90 mm (3.5 ii	ก)
	Depth		49 mm (1.93 ii	ก)
	Net Weig	ght	1.1 kg (2.4 ll	၁)
	Shipping	Units		8
	Shipping	Weight	9.45 kg (20.83 ll	(د
	Shipping		m (9.25x9.25x6.50 ii	n)

REPLACEMENT DIAPHRAGM

MMD0148

Driver mounted on B&C ME 45 horn.
2 hour test made with continuous pink noise signal within the range from the recommended crossover frequency to 20 kHz. Power calculated on rated nominal impedance.
3. Power on Continuous Program is defined as 3 dB greater than the Nominal rating.
4. Applied RMS Voltage is set to 2.83 V for 8 ohms Nominal Impedance.
5. 12 dB/oct. or higher slope high-pass filter.