



18" Ceramic Subwoofer

Program Power 2000 W Rated impedance 8 Ohm **Nominal diameter** 18"- 450 mm Sensitivity (2,83V/1m) 91,5 dB Voice coil diameter 4 in - 100 mm 20-200 Hz **Frequency Range**

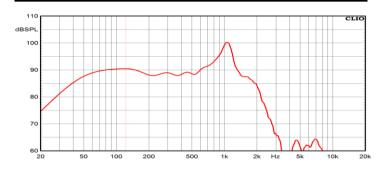
SPECIFICATIONS

Nominal Diameter		18"- 450 mm
Rated Impedance		8 Ohm
Nominal Power Handling ¹		1000 W
Program Power ²		2000 W
Sensitivity ³		91,5 dB
Frequency Range ⁴		20-200 Hz
Minimum Impedance		-
Gasket Material		Diecast Aluminum
Magnet Material		Ferrite
Cone Material		Treated Cellulose
Cone Shape		Planar
Surround		Rubber - Half Roll
Suspension		Nomex Fabric
Voice Coil Diameter		4 in - 100 mm
Voice Coil Winding Material		Copper
Voice Coil Length		32 mm - 1,26 in
Voice Coil Former Material		Kapton
Connection type		Push Button
Ferrofluid		No
Magnetic Gap Height		10 mm - 0,39 in
Max. Peak to Peak Excursion		-
Efficiency Bandwidth Product EBP		65
Recommended Loading		-
Volume / Tuning frequency		100 Lt (dm³)- 3,531 cuft
Maximum recommended frequency		-
Version - Part Code	8 Ohm	P18.00SW
	4 Ohm	P18.00SW-4

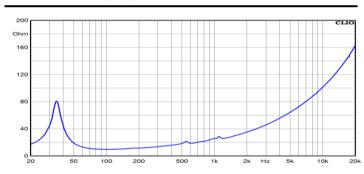
T/S PARAMETERS 8 Ohm

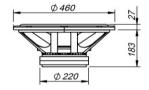
Resonance frequency	Fs	36 Hz
DC Resistance	Re	7 Ohm
Mechanical Q Factor	Qms	6,7
Electrical Q Factor	Qes	0,55
Total Q Factor	Qts	0,5
BI Factor	BI	32,5 Tm
Effective Moving Mass	Mms	377 g
Equivalent Cas air loaded	Vas	93 lt (dm³) - 3,28 cuft
Suspension Compliance	Cms	-
Effective Piston Diameter	D	380 mm - 14,96 in
Effective piston area	Sd	1134 cm² - 175,77 sq in
Max. Linear Excursion ⁵	Xmax	14 mm - 0,55 in
Voice Coil Inductance @ 1kHz	Le	3 mH

FREQUENCY RESPONSE CURVE 6



FREE AIR IMPEDANCE CURVE 7





MOUNTING AND SHIPPING INFORMATION

Overall Diameter	460 mm - 18,11 in
Baffle Cutout Diameter	416 mm - 16,38 in
Flange and Gasket Thickness	27 mm - 1,06 in
Total Depth	210 mm - 8,27 in
Bolt Circle Diameter	440 mm - 17,32 in
Bolt Holes Quantity and Diameter	8 / 7 mm - 0,28 in
Net Weight	15,7 Kg - 34,58 lb
Shipping Units	1 Pc

NOTES

- Nominal power is determined according to AES2-1984 (r2003) standard.
 Program Power is defined as 3 dB greater than the Nominal rating.
 Sensitivity represents the averaged value of acoustic output as measured on the forward central axis of cone, at distance 1m, when connected to 2,83V sine wave test signal.
 Frequency range is given as the band of frequencies delineated by the lower and upper limits where the output level drops by 10 dB below the rated sensitivity in half space environment.
 Innear Math. Xmax is calculated as (Hvc-Hg)/2 + Hg/4 where Hvc is the coil depth and Hg is the gapdepth.
 Frequency response curve is measured in box.
 Impedance curve is measured in free air conditions at small signals.