



6,5" Ceramic Midrange

Program Power 300 W Rated impedance 8 Ohm

6,5"- 165 mm **Nominal diameter**

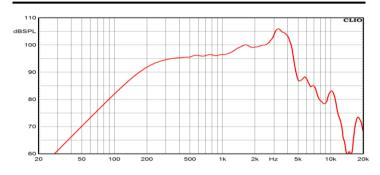
Sensitivity (2,83V/1m) 96 dB

Voice coil diameter 1,5 in - 38 mm **Frequency Range** 150-4500 Hz

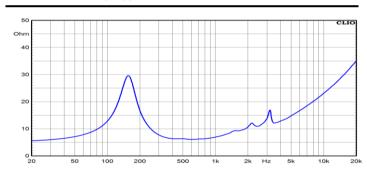
SPECIFICATIONS

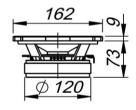
Nominal Diameter	6,5"- 165 mm
Rated Impedance	8 Ohm
Nominal Power Handling ¹	130 W
Program Power ²	300 W
Sensitivity ³	96 dB
Frequency Range ⁴	150-4500 Hz
Minimum Impedance	-
Gasket Material	Aluminum
Magnet Material	Ferrite
Cone Material	Doped cellulose fiber
Cone Shape	Exponential
Surround	Nomex Fabric
Suspension	Cotton fabric
Voice Coil Diameter	1,5 in - 38 mm
Voice Coil Winding Material	Copper
Voice Coil Length	9 mm - 0,35 in
Voice Coil Former Material	Kapton
Connection type	-
Ferrofluid	No
Magnetic Con Height	6 mm - 0.24 in
Magnetic Gap Height	0 111111 - 0,24 111
Max. Peak to Peak Excursion	-
	- 250
Max. Peak to Peak Excursion	-
Max. Peak to Peak Excursion Efficiency Bandwidth Product EBP	250
Max. Peak to Peak Excursion Efficiency Bandwidth Product EBP Recommended Loading	250 Sealed box

FREQUENCY RESPONSE CURVE 6



FREE AIR IMPEDANCE CURVE 7





T/S PARAMETERS

8 Ohm

Resonance frequency	Fs	155 Hz
DC Resistance	Re	4,8 Ohm
Mechanical Q Factor	Qms	2,9
Electrical Q Factor	Qes	0,62
Total Q Factor	Qts	0,51
BI Factor	BI	9,9 Tm
Effective Moving Mass	Mms	13 g
Equivalent Cas air loaded	Vas	2,5 lt (dm³) - 0,09 cuft
Suspension Compliance	Cms	-
Effective Piston Diameter	D	137 mm - 5,39 in
Effective piston area	Sd	147 cm ² - 22,79 sq in
Max. Linear Excursion ⁵	Xmax	3 mm - 0,12 in
Voice Coil Inductance @ 1kHz	Le	1,1 mH
Half-space Efficency	ŋ0	1,5 %

MOUNTING AND SHIPPING INFORMATION

Overall Diameter	162 mm - 6,38 in
Baffle Cutout Diameter	145 mm - 5,71 in
Flange and Gasket Thickness	9 mm - 0,35 in
Total Depth	82 mm - 3,23 in
Bolt Circle Diameter	170 mm - 6,69 in
Bolt Holes Quantity and Diameter	4 / 5 mm - 0,2 in
Net Weight	1,68 Kg - 3,7 lb
Shipping Units	1 Pc

NOTES

- Nominal power is determined according to AES2-1984 (r2003) standard.
 Program Power is defined as 3 dB greater than the Nominal rating.
 Sensitivity represents the averaged value of acoustic output as measured on the forward central axis of cone, at distance 1m, when connected to 2,83V sine wave test signal.
 Frequency range is given as the band of frequencies delineated by the lower and upper limits where the output level drops by 10 dB below the rated sensitivity in half space environment.
 Linear Math. Xmax is calculated as (Hvc-Hg)/2 + Hg/4 where Hvc is the coil depth and Hg is the gapdepth.
 Frequency response curve in the range below 150 Hz is measured on infinite baffle conditions and simulated as per recommended loading in the range below 150 Hz.
 Impedance curve is measured in free air conditions at small signals.