



6,5" Ceramic Woofer

Program Power 450 W Rated impedance 8 Ohm

6,5"- 165 mm **Nominal diameter** Sensitivity (2,83V/1m) 92,5 dB Voice coil diameter 2 in - 50 mm 80-4500 Hz **Frequency Range**

SPECIFICATIONS

Nominal Diameter		6,5''- 165 mm
Rated Impedance		8 Ohm
Nominal Power Handling ¹		220 W
Program Power ²		450 W
Sensitivity ³		92,5 dB
Frequency Range ⁴		80-4500 Hz
Minimum Impedance		-
Gasket Material		Aluminum
Magnet Material		Ferrite
Cone Material		Doped cellulose fiber
Cone Shape		Exponential
Surround		Nomex Fabric
Suspension		Nomex Fabric
Voice Coil Diameter		2 in - 50 mm
Voice Coil Winding Material		Aluminum
Voice Coil Length		14,5 mm - 0,57 in
Voice Coil Former Material		Kapton
Connection type		-
Ferrofluid		No
Magnetic Gap Height		8 mm - 0,31 in
Max. Peak to Peak Excursion		-
Efficiency Bandwidth Product EBP		189
Recommended Loading		Vented Box
Volume / Tuning frequency		4 Lt (dm³) - 0,141 cuft / 85 Hz
Maximum recommended frequency		-
Alternative Available Version	8 Ohm	PFXI6.50W

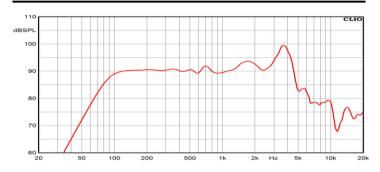
8 Ohm T/S PARAMETERS

4 Ohm

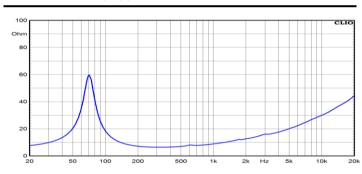
CMI160

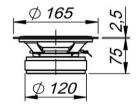
Resonance frequency	Fs	70 Hz
DC Resistance	Re	5,5 Ohm
Mechanical Q Factor	Qms	3,2
Electrical Q Factor	Qes	0,37
Total Q Factor	Qts	0,33
BI Factor	BI	10,6 Tm
Effective Moving Mass	Mms	17,1 g
Equivalent Cas air loaded	Vas	8 lt (dm³) - 0,28 cuft
Suspension Compliance	Cms	-
Suspension Compliance Effective Piston Diameter	Cms D	- 132 mm - 5,2 in
•		- 132 mm - 5,2 in 137 cm² - 21,24 sq in
Effective Piston Diameter	D	,
Effective Piston Diameter Effective piston area	D Sd	137 cm² - 21,24 sq in

FREQUENCY RESPONSE CURVE 6



FREE AIR IMPEDANCE CURVE 7





MOUNTING AND SHIPPING INFORMATION

Overall Diameter	165 mm - 6,5 in
Baffle Cutout Diameter	145 mm - 5,71 in
Flange and Gasket Thickness	2,5 mm - 0,1 in
Total Depth	77,5 mm - 3,05 in
Bolt Circle Diameter	154,5 mm - 6,08 in
Bolt Holes Quantity and Diameter	4 / 5 mm - 0,2 in
Net Weight	2,45 Kg - 5,4 lb
Shipping Units	1 Pc

NOTES

- Nominal power is determined according to AES2-1984 (r2003) standard.
 Program Power is defined as 3 dB greater than the Nominal rating.
 Sensitivity represents the averaged value of acoustic output as measured on the forward central axis of cone, at distance 1m, when connected to 2,83V sine wave test signal.
 Frequency range is given as the band of frequencies delineated by the lower and upper limits where the output level drops by 10 dB below the rated sensitivity in half space environment.
 Linear Math. Xmax is calculated as (Hvc-Hg)/2 + Hg/4 where Hvc is the coil depth and Hg is the gapdepth.
 Frequency response curve in the range below 150 Hz is measured on infinite baffle conditions and simulated as per recommended loading in the range below 150 Hz.
 Impedance curve is measured in free air conditions at small signals.