

AMERICAN STANDARD SERIES

ALPHA-15A

Recommended for professional audio and bass guitar applications as a woofer in a vented or sealed enclosure.



SPECIFICATION

THIELE & SMALL PARAMETERS*

MOUNTING INFORMATION

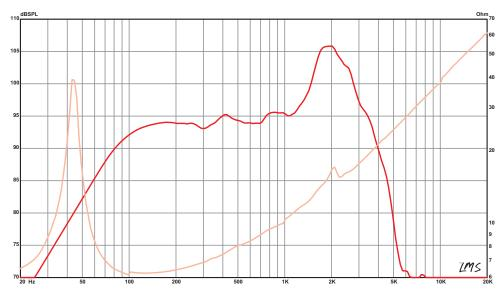
Nominal Basket Diameter	15.0", 381 mm	Fs	41 Hz	Recommended Enclosure Volume	
Nominal Impedance*	Ω 8	Re	5.88 Ω	Sealed	71.00-85.00 liters,
Power Rating**		Le	0.84 mH		2.50-3.00 cu.ft.
Watts	200 W	Qms	7.23	Vented	106.00–177.00 liters,
Music Program	400 W	Qes	1.53		3.75-6.25 cu.ft.
Resonance	41 Hz	Qts	1.26	Driver Volume Displaced	0.113 cu.ft., 3.21 liters
Usable Frequency Range	46 Hz – 3.5 kHz	Vas	9.18 cu.ft., 260.00 liters	Overall Diameter	15.15", 384.8 mm
Sensitivity***	97.0 dB	Vd	325.0 cc	Baffle Hole Diameter	13.87", 352.3 mm
Magnet Weight	20 oz.	Cms	0.25 mm/N	Front Sealing Gasket	Yes
Gap Height	.250", 6.4 mm	BL	7.70 T-M	Rear Sealing Gasket	Yes
Voice Coil Diameter	1.5", 38 mm	Mms	59 grams	Mounting Holes Diameter	0.25", 6.4 mm
		EBP	27	Mounting Holes B.C.D.	14.56", 369.8 mm
		Xmax	3.80 mm	Depth	5.83", 148.1 mm
		Sd	856.3 cm2	Net Weight	6.70 lbs , 3.04 kg
		Xlim	8.4 mm	Shipping Weight	8.80 lbs , 3.99 kg

MATERIALS OF CONSTRUCTION

Copper voice coil

copper voice con	
Polyimide former	
Ferrite magnet	
Vented and extended core	
Pressed steel basket	
Paper cone	
Cloth cone edge	
Solid composition paper dust cap	

FREQUENCY RESPONSE & IMPEDANCE CURVE*





From design and manufacturing to the stage or studio. Once you've experienced the performance of Eminence, you'll never accept anything else.

MISSION STATEMENT

Eminence is dedicated to providing the best Quality, Value and Service to meet our customers' needs.

FOOTNOTES

- Please consult www.eminence.com for specifications of models with alternative impedances.
- ** Multiple units exceed published ratings evaluated under EIA 426A specification while tested in a free-air, non-temperature-controlled environment.
- *** The average output across the usable frequency range when applying 1W/1m into the nominal impedance. i.e: $2.83V/8\Omega$, $4V/16\Omega$. Eminence response curves are measured under the following conditions: All speakers are tested at 1W/1m using a variety of test set-ups for the appropriate impedance | LMS using 0.25" supplied microphone (software calibrated) mounted 1m from wall/baffle | 2 ft. x 2 ft. baffle is built into the wall with the speaker mounted flush against a steel ring for minimum diffraction | Carver PM-120 amplifier | 2700 cu. ft. chamber with fiberglass on all six surfaces (three with custommade wedges).
- **** BETA 8CX, 10CX, and 12CX are coaxial speakers with tweeter sold separately. Published usable frequency response contingent upon use of ASD:1001 HF Driver.
- ***** Multiple units exceeded published ratings evaluated under EIA-426A or AES specification while mounted on Eminence's H290, H290S, or H2EA horn in a non-temperature-controlled environment.
- ******The average on axis output across the entire usable frequency range when applying 1W/1m into the nominal impedance, i.e. $2.83V/8\Omega$, $4V/16\Omega$. Eminence response curves are measured under the following conditions: All speakers are tested at 1W/1m using a variety of test set-ups for the appropriate impedance | LMS using 0.25" supplied microphone (software calibrated) mounted 1m from wall/baffle | 2ft x 2ft baffle is built into the wall with horn front mounted | Carver PM-120 amplifier | 2700 cu.ft. chamber with fiberglass on all six surfaces (three with custom-made wedges).

Prices, specifications and product cosmetics are subject to change without notice.





Alpha15A Large Vented Enclosure

By Jerry McNutt, Eminence Speaker LLC 100 Watt Displacement Limited; F3 46 Hz Will Require EQ to Flatten out.

Box Properties

--Description--

Name:

Type: Vented Box

Shape: Prism, square (optimum)

--Box Parameters--Vb = 6 cu.ft V(total) = 6.136 cu.ft

Fb = 55 Hz QL = 7

F3 = 45.9 HzFill = minimal

--Vents--

No. of Vents = 2 Vent shape = round Vent ends = one flush Dv = 5.468 in Lv = 0.75 in

Driver Properties

--Description--Name: Alpha-15

Type: Standard one-way driver Company: Eminence Speaker LLC Comment: Revised OCT 2005 Piston: Ribbed paper cone. Suspension: Cloth surround. Dust Cap: Solid paper dust cap. Frame: Pressed steel basket.

Voice Coil: 1.5 inch (38.1 mm) copper.

Magnet: 25 oz ferrite magnet.

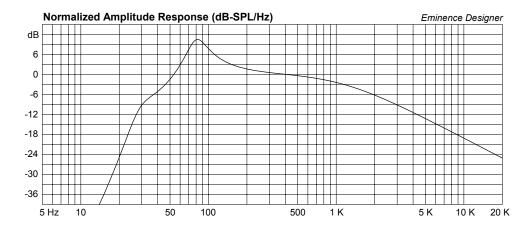
--Configuration-No. of Drivers = 1

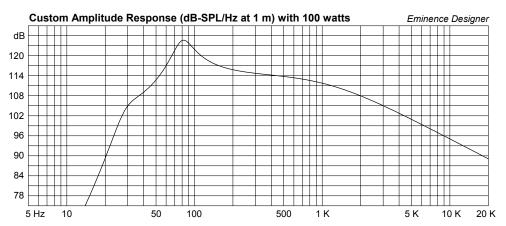
--Driver Parameters--

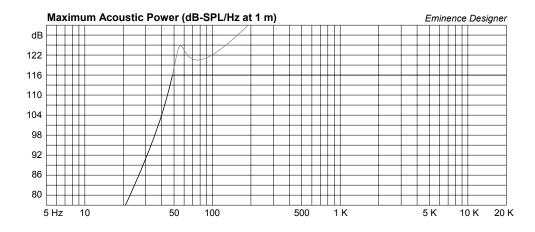
Fs= 41 Hz Qms = 7.23 Vas = 260 liters Xmax = 3.8 mm Sd = 856.3 sq.cm Qes = 1.53 5.88 ohms Re = Le = 0.84 mH Z = 8 ohms

200 watts

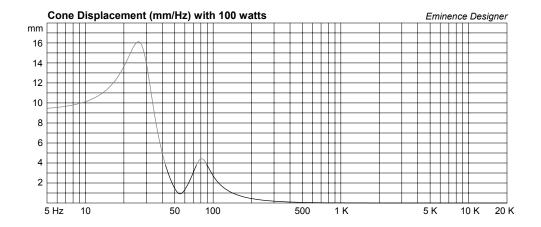
Pe =

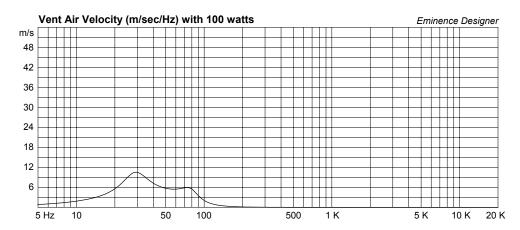


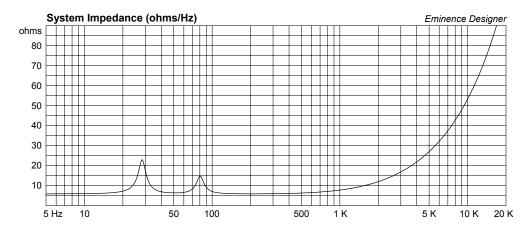




File: Alpha15ALargeVented.bb6







Alpha15A Med Vented Enclosure

By Jerry McNutt, Eminence Speaker LLC 100 Watt Displacement Limit; F3 55 Hz. Will Require EQ to Flatten Out.

Box Properties

--Description--

Name:

Type: Vented Box

Shape: Prism, square (optimum)

--Box Parameters--Vb = 3.75 cu.ft V(total) = 3.876 cu.ft Fb = 55 Hz QL = 7

F3 = 55.12 Hz Fill = minimal

--Vents--

No. of Vents = 1
Vent shape = round
Vent ends = one flush
Dv = 5.817 in
Lv = 0.75 in

Driver Properties

--Description--Name: Alpha-15

Type: Standard one-way driver Company: Eminence Speaker LLC Comment: Revised OCT 2005 Piston: Ribbed paper cone. Suspension: Cloth surround. Dust Cap: Solid paper dust cap. Frame: Pressed steel basket.

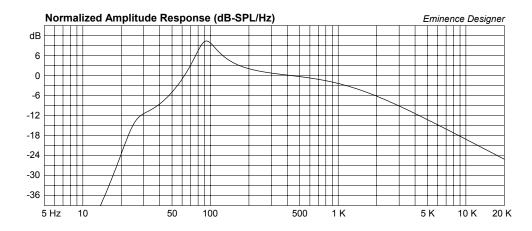
Voice Coil: 1.5 inch (38.1 mm) copper.

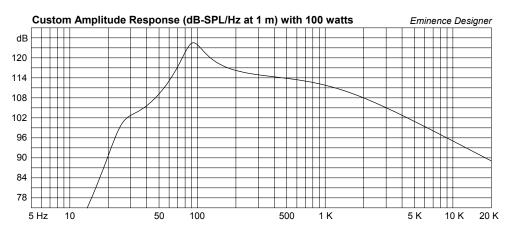
Magnet: 25 oz ferrite magnet.

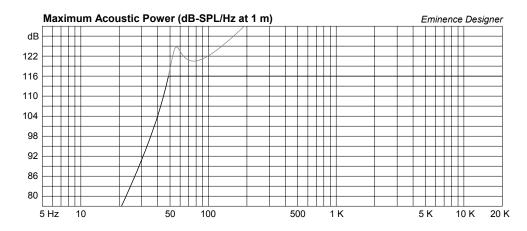
--Configuration-No. of Drivers = 1
--Driver Parameters--

Fs = 41 Hz Qms = 7.23 Vas = 260 liters Xmax = 3.8 mm Sd = 856.3 sq.cm Qes = 1.53 5.88 ohms Re = Le = 0.84 mH

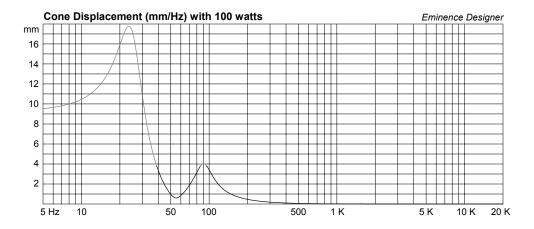
Z = 8 ohms Pe = 200 watts

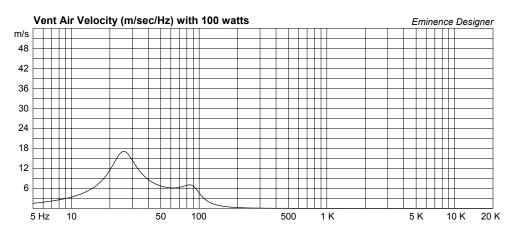


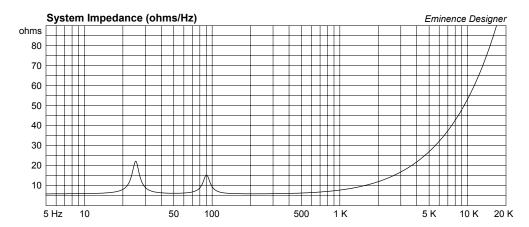




File: Alpha15AMedVented.bb6







Alpha15A Sealed Bass Guitar/ FR Enclosure

By Jerry McNutt, Eminence Speaker LLC 100 Watt Displacement Limit; F3 57 Hz. Will Require EQ to Flatten out.

Box Properties

--Description--

Name:

Type: Closed Box

Shape: Prism, square (optimum)

--Box Parameters--Vb = 2.716 cu.ft V(total) = 2.829 cu.ft Qtc = 1.5 QL = 16.54 F3 = 56.93 Hz Fill = heavy

Driver Properties

--Description--Name: Alpha-15

Type: Standard one-way driver Company: Eminence Speaker LLC Comment: Revised OCT 2005 Piston: Ribbed paper cone. Suspension: Cloth surround. Dust Cap: Solid paper dust cap. Frame: Pressed steel basket.

Voice Coil: 1.5 inch (38.1 mm) copper.

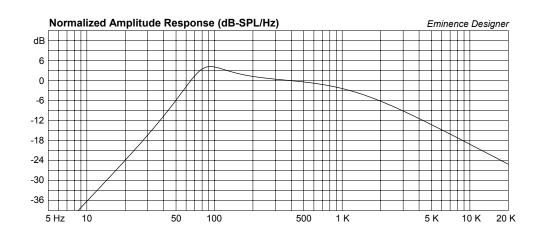
Magnet: 25 oz ferrite magnet.

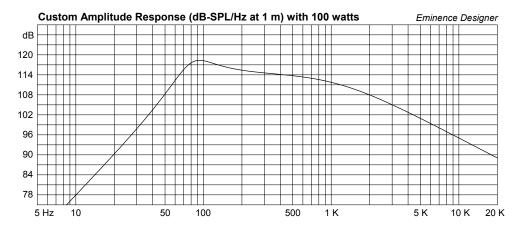
--Configuration--

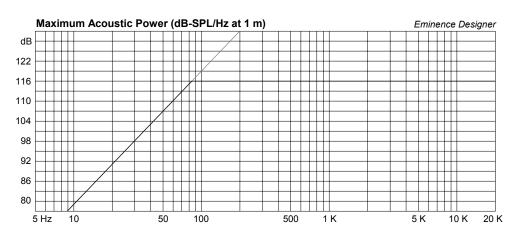
No. of Drivers = 1

--Driver Parameters--

41 Hz Fs = Qms = 7.23 Vas = 260 liters Xmax = 3.8 mm Sd = 856.3 sq.cm Qes = 1.53 Re = 5.88 ohms Le = 0.84 mH Z = 8 ohms Pe = 200 watts







File: Alpha15Sealed.bb6

