SURWOOFFR

Low-Profile

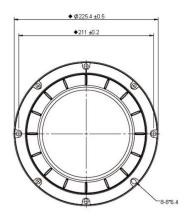
Paper Diaphragm

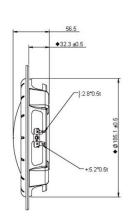
Rubber Surround

Ferrite Magnet

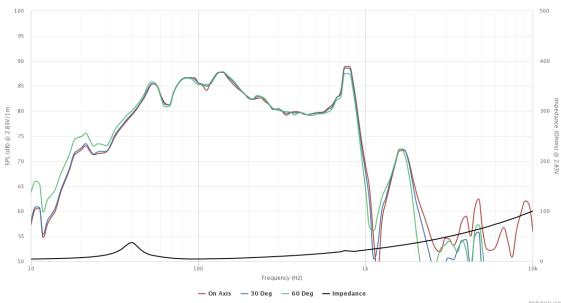
High Excursion







| SPECIFICATIONS | | | |
|--|-----------------------------------|-------------|-----------------|
| Transducer Size | | 8 | in |
| Impedance | | 4 | Ω |
| Frequency Range ¹ | | 40 - 600 | Hz |
| Sensitivity ² (2.83V 1W @ 1m) | | 85.8 82.8 | dB |
| Power Rating (IEC 268-5) | | 150 | W |
| Voice Coil Size | | 35.5 | mm |
| Air Gap Winding Height | H _{ag} H _{vc} | 8 18.2 | mm |
| Net Weight | | 2.28 | kg |
| PARAMETERS ³ | | | |
| Eff. Piston Area | s_d | 222 | cm ² |
| DC Resistance | R _e | 3.4 | Ω |
| Minimum Impedance | Z _{min} | 4.8 | Ω |
| Inductance | L _e | 2.33 | mH |
| Resonance Frequency ⁴ | F _s | 42 | Hz |
| Mechanical Q Factor | Q _{ms} | 5.09 | - |
| Electrical Q Factor | Q_{es} | 0.478 | - |
| Total Q Factor | Q _{ts} | 0.44 | - |
| Moving Mass | M _{ms} | 71.6 | g |
| Compliance | C _{ms} | 200 | μm/N |
| Equivalent Volume | Vas | 13.9 | L |
| Motor Force Factor | ВІ | 11.7 | Tm |
| Motor Efficiency | β | 39.6 | $(BI)^2/R_e$ |
| Linear Excursion ⁵ | X _{max} | 7.77 | mm |
| Max Mechanical Excursion ⁶ | X mech | - | mm |



Details on this spec sheet are for reference only and should not be used for setting production limits. Specifications and product cosmetics are subject to change without notice. Peerless is a registered trademark of Tymphany Enterprises. All measurements conducted in test lab at 25°C ±10°C, 50%RH ±10%. ¹ Specified by Engineering as linear working range of transducer. ² Measured at 2.83V at 1m and normalized to 1W with respect to nominal impedance. ³ Measured in Free Air without preconditioning, therefore subject to some deviation. ⁴ Impedance and Fs value measured under different conditions. ⁵ Equal/Overhung: $(H_{vc} - H_{ag})/2 + H_{ag}/3$. Underhung: $(H_{ag} - H_{vc})/2 + H_{vc}/3$. ⁶ Mechanically limited excursion (e.g. bottoming, spider crash).