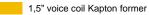


6,5 H 1,5 CP 4Ω

6,5" | 240 W

Code Z004101



Spider with Progressive Waves

DAR Rubber surround with Double Asymmetric Rolls Technology (DAR)

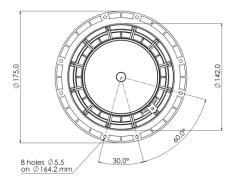
DT Damping Cone Treatment

CDR Ferrite Magnet Circuit with Copper Demodulating Ring

VMVc Ventilated Magnet and Voice Coil to reduce Power Compression

88.2 dB sensitivity

Frequency Range 40-4500 Hz





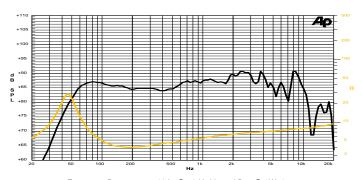
General Specifications Nominal Diameter 174 mm (6,5") Nominal Impedance 4Ω Rated Power AES (1) 120 W Continuous Program Power (2) 240 W Sensitivity @ 1W/1m (3) 88.2 dB Voice Coil Diameter 38 mm (1,5") Voice Coil Winding Depth 14 mm Magnetic Gap Depth 6 mm Flux Density 0.90 T 515 g Magnet Weight 1.6 kg Net Weight Thiele & Small Parameters (4) Re 3.0 Ω 45.8 Hz Qms 0.47 3 84 Qes 17.1 g Qts 0.42 Mms Bxl 5.61 Tm Cms $707 \mu m/N$ Vas 15.1 l Sd 122.7 cm² X max⁽⁵⁾ X var(6) +/-7.0 mm +/-5.5 mm 0.30 % Le (1kHz) 0.27 mH η_0











Frequency Response on 18 Lt @ 50 Hz Vented Box @ 1W, 1m Free Air Impedance

Constructive Characteristics	
Magnet	Ferrite
Basket Material	Aluminium Die-Cast
Voice Coil Winding Material	Copper
Voice Coil Former Material	Kapton
Cone Material	Paper
Cone Treatment	Surface Damping Treatment
Surround Material	Rubber
Dust Dome Material	Paper Ogive
Mounting Information	
Overall Diameter	175 mm
Baffle Cutout Diameter	143 mm
Mounting Holes	8 holes ø5,5 on ø164,2 mm
Total Depth	77.5 mm

(1) Rated Power measured with 2-hour test with pink noise signal, 6dB crest factor, loudspeaker in free air, power calculated on rated Zmin. (2) Power on Continuous Program is defined as 3dB greater than the Rated Power. (3) Calculated by Thiele & Small parameters, for SPL average in box refer to frequency response. (4) Thiele & Small parameters measured with laser system after preconditioning test. (5) Measured with respect to a THD of 10%. (6) Value corresponding to a decay of the Force Factor, or Compliance, or both, equal to the 50% of the small signal value. (7) Drawing dimensions: mm.